How to log in to Banque Misr loyalty Program

BM Rewards Club









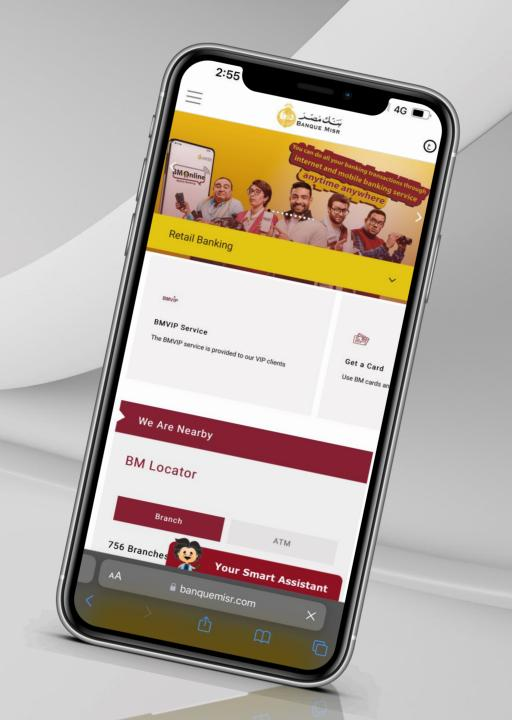
Earn



Redeem


First, you need to access the bank's website

www.Banquemisr.com



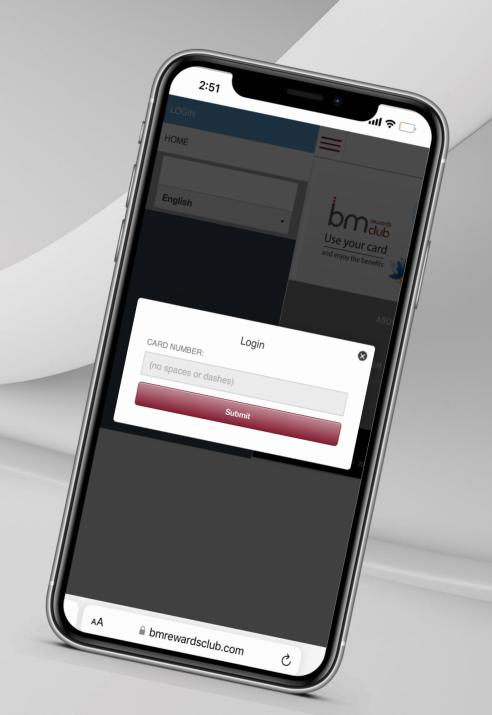
Or you can enter directly through the website of BM Rewards Club

www.bmrewardsclub.com



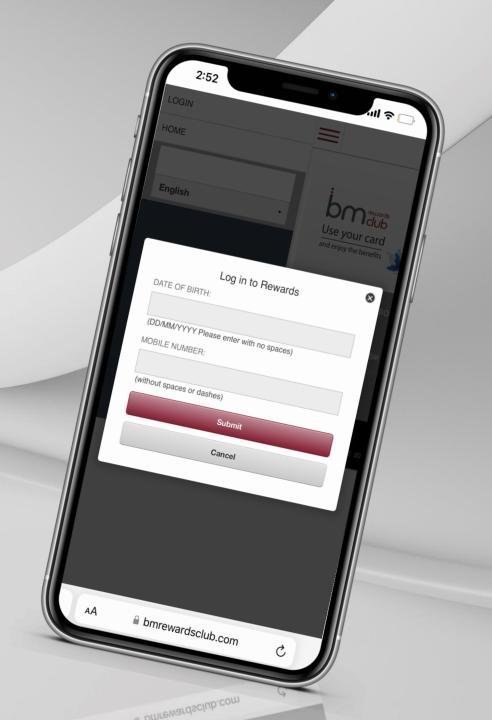


Next, enter your 16 digit bank card number and click on <submit>



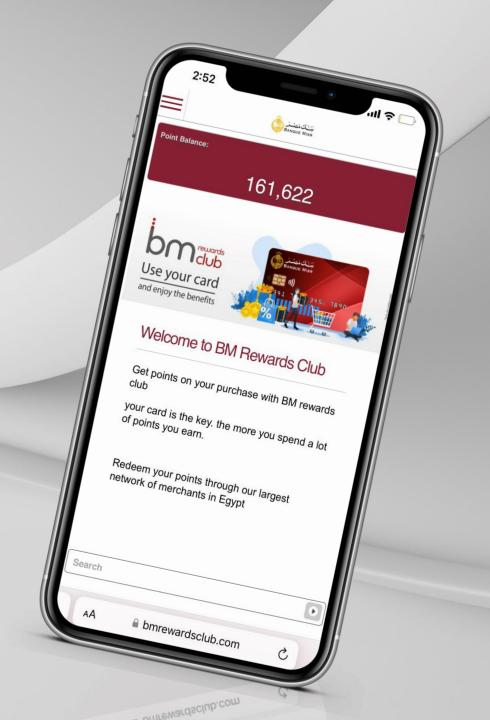
You will be asked to enter your date of birth and mobile number, that are registered with the bank.

Fill in the data and click <submit>



After that, you have successfully been logged into Banque Misr (BM Rewards Club), through which you will be able to track and redeem your points and enjoy the special services at any time.

Use your card.. And Enjoy the privileges





BM Rewards Club

You can do everything













in